University Technology Services Columbia SC 29208

Dear Instructor EDSEL PENA (as private and confidential)

# Report: Course Evaluation

Dear Instructor PENA,

This email contains evaluation results for STATISTICS FOR ENGINEERS/SCHC1:

12 students are enrolled for this course. Participation 75%.

The global indicators are listed first, followed by the individual average values, consisting of the following scales:

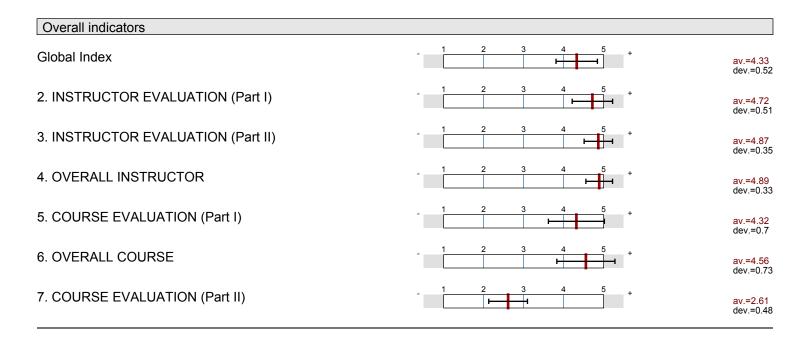
- INSTRUCTOR EVALUATION (Part I)
- INSTRUCTOR EVALUATION (Part II) OVERALL INSTRUCTOR
- COURSE EVALUATION (Part I)
- OVERALL COURSE
- COURSE EVALUATION (Part II)

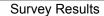
In the second part of the analysis the average values of all individual questions are listed.

## **EDSEL PENA**

## STATISTICS FOR ENGINEERS (STAT 509 510) No. of responses = 9

south carolina honors college





Legend Relative Frequencies of answers Std. Dev. Mean 0% 50% 0% Question text Left pole Right pole 2 3 4 5 Histogram Scale

n=No. of responses av.=Mean dev.=Std. Dev. ab.=Abstention

n=9

n=9

#### 1. DEMOGRAPHICS

1.1) Classification:

 Freshman
 11.1%

 Sophmore
 55.6%

 Junior
 33.3%


1.2) Cumulative GPR?

First Semester 11.1%
3.50 - 4.00 55.6%
3.00 - 3.49 22.2%
2.50 - 2.99 11.1%

Is this course required?

Yes		77.8%	n=9
Yes, but I had a choice		22.2%	

Anticipated grade in this course?



## 2. INSTRUCTOR EVALUATION (Part I)

- The instructor clearly stated the instructional objectives of the course.
- 0% 0% 11.1% 88.9% Strongly Disagree Strongly Agree 2 3 4 5

n=9 av.=4.89 dev.=0.33

- The instructor clearly stated the method by which your final grade would be determined.
- 0% 0% 0% 11.1% 88.9% Strongly Disagree Strongly Agree 2 3 5

n=9 av.=4.89 dev.=0.33

- The instructor clearly explained any special requirements of attendance which differ from the attendance policy of the University.
- 0% 11.1% 22.2% 66.7% Strongly Disagree Strongly Agree 2 3 5

n=9 av.=4.56 dev = 0.73

- The instructor clearly graded and returned the student's written work (e.g., examinations and papers) in a timely manner.
- 0% 0% 0% 11.1% 88.9% Strongly Disagree Strongly Agree

3

5

2

2

2

n=9 av =4 89 dev.=0.33

- The instructor met the class regularly and at the scheduled times.
- 0% 0% 0% 11.1% 88.9% Strongly Disagree Strongly Agree

n=9 av.=4.89 dev.=0.33

- The instructor scheduled a reasonable number of office hours per week.
- 0% 0% 11.1% 11.1% 77.8% Strongly Disagree Strongly Agree

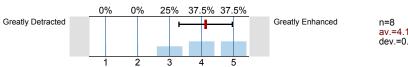
3

n=9 av.=4.67 dev.=0.71

- Please indicate your satisfaction with the availability of the instructor outside the classroom. (In selecting your rating, consider the instructor's availability via established office hours, appointments, and other opportunities for face-to-face interaction as well as via telephone, e-mail, fax and other means).
- 0% 0% 0% 22.2% 77.8% Very Dissatisfied Very Satisfied 2 3 5

n=9 av.=4.78 dev.=0.44

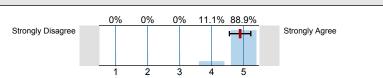
If web sites, Blackboard, or other Internet resources were a part of this course, to what extent did they enhance or detract from your learning experience in the course.



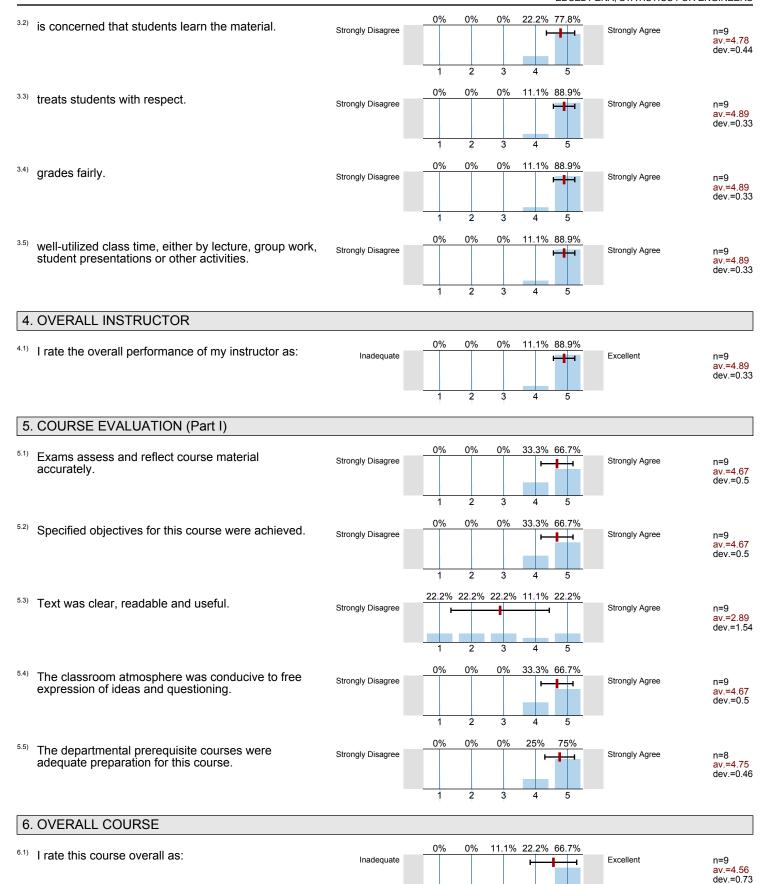
av.=4.13 dev.=0.83

## 3. INSTRUCTOR EVALUATION (Part II)

gives clear and helpful responses to student questions.



n=9 av.=4.89 dev.=0.33



2

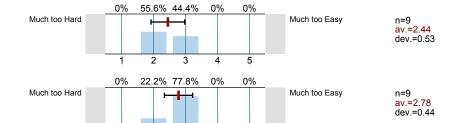
3

4

5

# 7. COURSE EVALUATION (Part II)

Related to my other courses, the material covered was:



<sup>7.2)</sup> Related to my other courses, the workload was:

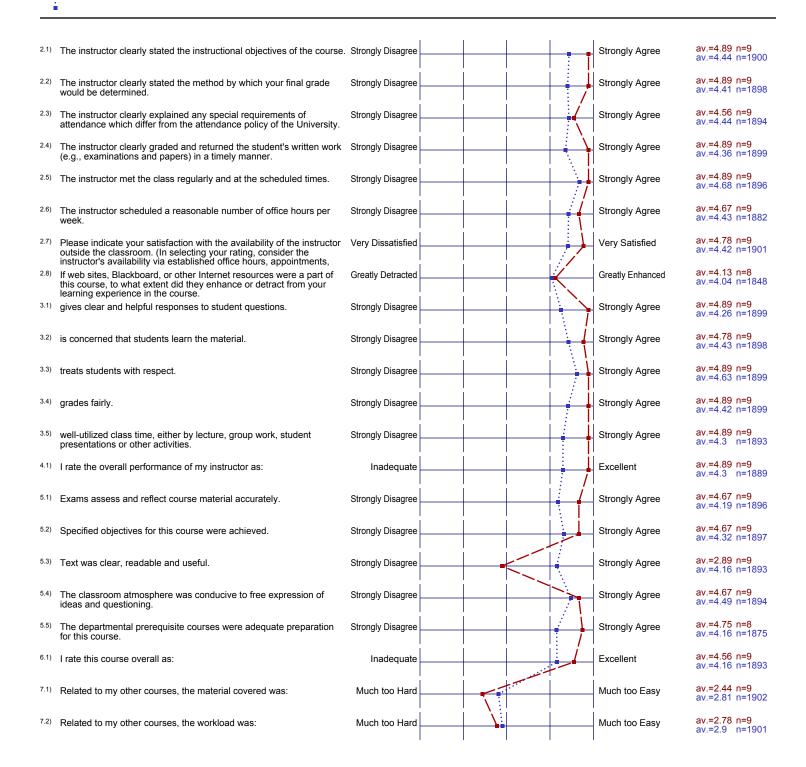
## **Profile**

Subunit: SC Honors College
Name of the instructor: EDSEL PENA

Name of the course: (Name of the survey)

EDSEL PENA STATISTICS FOR ENGINEERS

Comparative line: SCHC Fall 2010



# **Profile**

Subunit: Name of the instructor: SC Honors College EDSEL PENA

Name of the course: (Name of the survey)

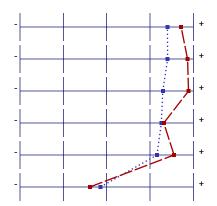
STATISTICS FOR ENGINEERS

Comparative line:

SCHC Fall 2010



- 3. INSTRUCTOR EVALUATION (Part II)
- 4. OVERALL INSTRUCTOR
- 5. COURSE EVALUATION (Part I)
- 6. OVERALL COURSE
- 7. COURSE EVALUATION (Part II)



av.=4.72 av.=4.4 av.=4.87 av.=4.41

av.=4.89 av.=4.3

av.=4.32 av.=4.26

av.=4.56 av.=4.16

av.=2.61 av.=2.86

#### Comments Report

## 7. COURSE EVALUATION (Part II)

- 7.3) Please comment on what you feel are the positive and negative aspects of your instructor and his/her teaching outlook:
- Always made class interesting and cares about his students!
- Best teacher I've had at this university.
- Great Enthusiasm for Statistics. Lecture is interesting because of the instructor.
- Pena is by FAR the best professor I've ever had at Carolina. He has the perfect mixture of absolute brilliance and the ability to transfer that knowledge (something most professors can't balance). I would come to his office hours and ask him about topics that he had no idea was going to ask about, and the man could talk for HOURS until I understood with no preparation whatsoever. Love this man!
- Too many proofs. Better if more applications
- <sup>7.4)</sup> Comment on what you feel are the positive and negative aspects of this course:
- Enjoyable course!
- He chose to challenge us unlike the other professors in this course.
- Not different between honors and not honors
- 7.5) Comment on any teaching methods that you found particularly helpful:
- Explains everything that needs explaining, clearly.
- Making jokes, and involving students on a personal basis