

Report: Survey Results

Dear Instructor Pena,

This email contains results for Probability:

The global indicators are listed first, followed by the individual average values, consisting of the following scales:

- INSTRUCTOR EVALUATION (Part I)
- INSTRUCTOR OVERALL
- STUDENT OUTCOME (PART II)


- COURSE EVALUATION (Part III)
 OVERALL COURSE EVALUATION (PART IV)
 MISCELLANEOUS INSTRUCTOR QUESTIONS
- MISCELLANEOUS QUESTIONS (Please mark one box within the scale per question)

In the second part of the analysis the average values of all individual questions are listed.

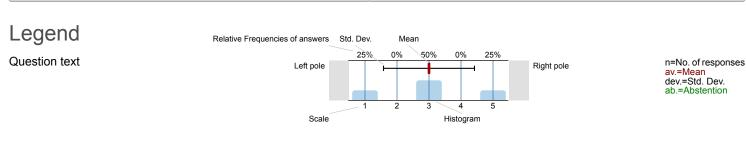
Edsel Pena

Probability (MATH511-001-FALL-2014) No. of responses = 8 No. of enrolled = 22 % returned = 36.36









1. DEMOGRAPHICS

1.1) Classification:

 Freshman
 14.3%

 Junior
 42.9%

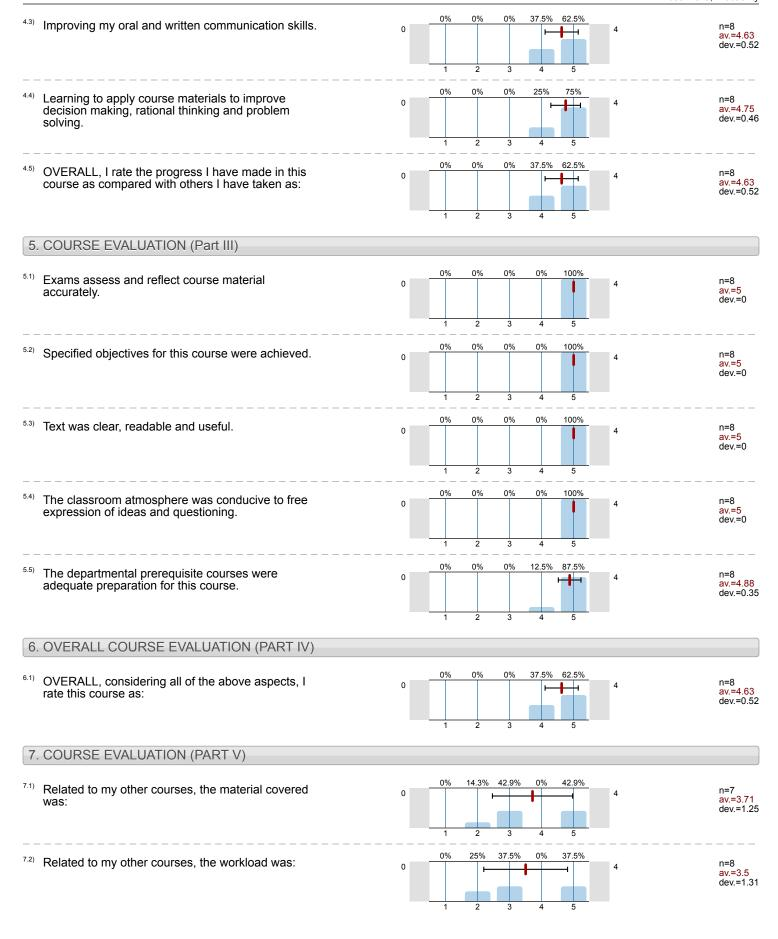
 Senior
 28.6%

 Other
 14.3%

n=7

| 1.2) | Cumulative GPR? | | | | | | | | |
|------|--|-------------|----------|-------|--------|------------|------------|-------|------------------------------|
| | First Semeste | er 🗀 | | | | | | 12.5% | n=8 |
| | 3.50 - 4.0 | 00 [| | | | | | 50% | |
| | 3.00 - 3.4 | i9 <u> </u> | | | | | | 12.5% | |
| | 2.50 - 2.9 | 99 [| | | | | | 25% | |
| 1.3) | Is this course required? | | | | | | | | |
| | Ye | es 🗀 | | | | |) | 75% | n=8 |
| | Yes, but I had a choic | е [| <u> </u> | | | | , | 12.5% | |
| | N | lo C | | | | | | 12.5% | |
| 1.4) | Anticipated grade in this course? | | | | | | | | |
| | | A [| | | \neg | | | 50% | n=8 |
| | | В | | | | | | 25% | |
| | | c | | | | | | 25% | |
| | | | | | | | | | |
| 2. | INSTRUCTOR EVALUATION (Part I) | | | | | | | | |
| 2.1) | The instructor clearly stated the instructional objectives of the course. | 0 | 0% | 0% | 0% | 12.5% | 87.5% | 4 | n=8 av.=4.88 dev.=0.35 |
| 2.2) | | | 1 | 2 | 3 | 4 12.5% | 5 87.5% | | |
| 2.2) | The instructor clearly stated the method by which your final grade would be determined. | 0 | 1 | 2 | 3 | 4 | 5 | 4 | n=8 av.=4.88 dev.=0.35 |
| 2.3) | The instructor clearly explained any special requirements of attendance which differ from the attendance policy of the University. | 0 | 0% | 0% | 0% | 12.5% | 87.5% | 4 | n=8 av.=4.88 dev.=0.35 |
| 2.4) | The instructor clearly graded and returned the student's written work (e.g., examinations and papers) in a timely manner. | 0 | 0% | 12.5% | 0% | 0% | 87.5% | 4 | n=8 av.=4.63 dev.=1.06 |
| 2.5) | The instructor met the class regularly and at the scheduled times. | 0 | 0% | 0% | 0% | 0% | 100% | 4 | n=8 av.=5 dev.=0 |
| 2.6) | The instructor scheduled a reasonable number of office hours per week. | 0 | 0% | 0% | 25% | 0% | 75% | 4 | n=8 av.=4.5 dev.=0.93 |
| 2.7) | Please indicate your satisfaction with the availability of the instructor outside the classroom. (In selecting your rating, consider the instructor's availability via established office hours, appointments, and other opportunities for face-to-face interaction as well as via telephone, e-mail, fax and other means) | 0 | 0% | 12.5% | 12.5% | 25% | 50% | 4 | n=8 av.=4.13 dev.=1.13 |





8. MISCELLANEOUS INSTRUCTOR QUESTIONS Miscellaneous #1 The evaluation will not be displayed due to low response rate. 8.2) Miscellaneous #2 The evaluation will not be displayed due to low response rate. Miscellaneous #3 The evaluation will not be displayed due to low response rate. Miscellaneous #4 The evaluation will not be displayed due to low response rate. Miscellaneous #5 The evaluation will not be displayed due to low response rate. 9. MISCELLANEOUS QUESTIONS (Please mark one box within the scale per question) 80% I was very satisfied with the opportunities to interact n=5 0 with other students in the class. av.=4.8 dev.=0.45 0% 16.7% 83.3% I was very satisfied with the opportunities to interact n=6 0 av.=4.83 with the professor in this course. dev.=0.41 5 0% 0% 0% 16.7% 83.3% I was very satisfied with the promptness of the 0 av.=4.83 dev.=0.41 feedback I received in this course. 16.7% 83.3% I was very satisfied with the technology support n=6 av.=4.83 0 required in this course. dev.=0.41 0% 0% 0% 16.7% 83.3% I was very satisfied with the opportunities to access n=6 0 av.=4.83 library resources and library support services for this dev.=0.41 course.

Profile

Subunit: Math

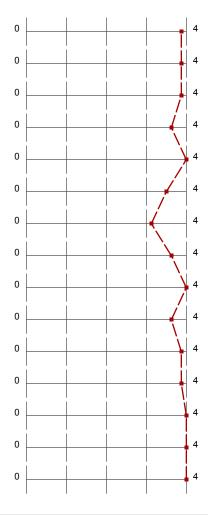
Name of the instructor: Edsel Pena Name of the course: Probability

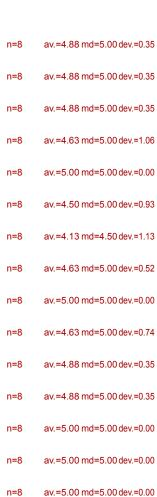
(Name of the survey)

Values used in the profile line: Mean

2. INSTRUCTOR EVALUATION (Part I)

- 2.1) The instructor clearly stated the instructional objectives of the course.
- 2.2) The instructor clearly stated the method by which your final grade would be determined.
- 2.3) The instructor clearly explained any special requirements of attendance which differ from the attendance policy of the University.
- 2.4) The instructor clearly graded and returned the student's written work (e.g., examinations and papers) in a timely manner.
- 2.5) The instructor met the class regularly and at the scheduled times.
- 2.6) The instructor scheduled a reasonable number of office hours per week.
- 2.7) Please indicate your satisfaction with the availability of the instructor outside the classroom. (In selecting your rating, consider
- 2.8) If web sites, Blackboard, or other Internet resources were a part of this course, to what extent did they enhance or detract from your
- 2.9) displays a clear understanding of the subject matter and course topics.
- ^{2.10)} motivates me to learn the subject.
- 2.11) gives clear and helpful responses to student questions.
- ^{2.12)} is concerned that students learn the material.
- ^{2.13)} treats students with respect.
- ^{2.14)} grades fairly.
- 2.15) well-utilized class time, either by lecture, group work, student presentations or other activities.





3. INSTRUCTOR OVERALL

OVERALL, considering all aspects, I rate the overall performance of my instructor as:



n=8 av.=4.75 md=5.00 dev.=0.46

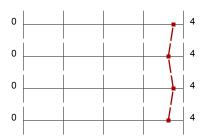
4. STUDENT OUTCOME (PART II)

Gaining factual knowledge of this subject (terminology, methods, skills).



n=8 av.=4.63 md=5.00 dev.=0.52

- 4.2) Learning fundamental principles, theories or generalizations.
- 4.3) Improving my oral and written communication skills.
- 4.4) Learning to apply course materials to improve decision making, rational thinking and problem solving.
- 4.5) OVERALL, I rate the progress I have made in this course as compared with others I have taken as:



n=8 av.=4.75 md=5.00 dev.=0.46

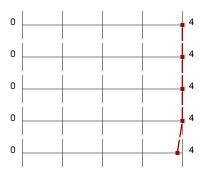
n=8 av.=4.63 md=5.00 dev.=0.52

n=8 av.=4.75 md=5.00 dev.=0.46

n=8 av.=4.63 md=5.00 dev.=0.52

5. COURSE EVALUATION (Part III)

- 5.1) Exams assess and reflect course material accurately.
- 5.2) Specified objectives for this course were achieved.
- 5.3) Text was clear, readable and useful.
- 5.4) The classroom atmosphere was conducive to free expression of ideas and questioning.
- 5.5) The departmental prerequisite courses were adequate preparation for this course.



n=8 av.=5.00 md=5.00 dev.=0.00

n=8 av.=5.00 md=5.00 dev.=0.00

n=8 av.=5.00 md=5.00 dev.=0.00

n=8 av.=5.00 md=5.00 dev.=0.00

n=8 av.=4.88 md=5.00 dev.=0.35

6. OVERALL COURSE EVALUATION (PART IV)

6.1) OVERALL, considering all of the above aspects, I rate this course as:



n=8 av.=4.63 md=5.00 dev.=0.52

7. COURSE EVALUATION (PART V)

- 7.1) Related to my other courses, the material covered was:
- 7.2) Related to my other courses, the workload was:

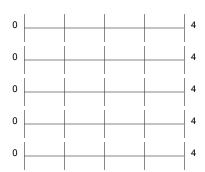


n=7 av.=3.71 md=3.00 dev.=1.25

n=8 av.=3.50 md=3.00 dev.=1.31

8. MISCELLANEOUS INSTRUCTOR QUESTIONS

- 8.1) Miscellaneous #1 (*)
- 8.2) Miscellaneous #2 (*)
- 8.3) Miscellaneous #3 (*)
- 8.4) Miscellaneous #4 (*)
- 8.5) Miscellaneous #5 (*)



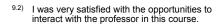
9. MISCELLANEOUS QUESTIONS (Please mark one box within the scale per question)

9.1) I was very satisfied with the opportunities to interact with other students in the class.

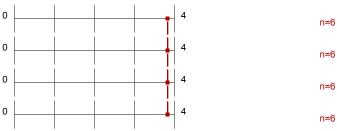


n=5 av.=4.80 md=5.00 dev.=0.45

av.=4.83 md=5.00 dev.=0.41



- 9.3) I was very satisfied with the promptness of the feedback I received in this course.
- ^{9,4)} I was very satisfied with the technology support required in this course.
- 9.5) I was very satisfied with the opportunities to access library resources and library support services for this course.



| av.=4.83 md=5.00 dev.=0.41 |
|----------------------------|
| av.=4.83 md=5.00 dev.=0.41 |
| av.=4.83 md=5.00 dev.=0.41 |
| |

(*) Note: If the number of responses to a question is too low the evaluation will not be displayed in the profile line.

dev.=0.52

dev.=0.42

av.=4.63

av.=4.83

Profile

Subunit:

Math


Name of the instructor:

9. MISCELLANEOUS QUESTIONS (Please mark one box within the scale per question)

Edsel Pena

Name of the course: (Name of the survey)

Probability



Comments Report

7. COURSE EVALUATION (PART V)

7.3) Please comment on what you feel are the positive and negative aspects of your instructor and his/her teaching outlook:

the was great and hilarious!!

HE IS VERY heapful & EATHUSIASTIC about what he teaches I sometimes just 900 too fast

He was very helpful to students. I wish he was faste repording to emails though the goes over close time often but tries to marrie it is thoughts. He is very respectful, and he makes students conformable to acciquestions.

7.4) Comment on what you feel are the positive and negative aspects of this course:

Sometimes I feel assignments were not announced in a fuir Manner

Interesting materials, just a lot of internation

¥