

# Report: Survey Results

Dear Instructor Pena,

This email contains results for Probability Theory II:

The global indicators are listed first, followed by the individual average values, consisting of the following scales:

INSTRUCTOR EVALUATION (Part I) (Scale width: 5)

INSTRUCTOR OVERALL (Scale width: 5)

STUDENT OUTCOME (PART II) (Scale width: 5)

OVERALL STUDENT OUTCOME (Scale width: 5)

COURSE EVALUATION (Part III) (Scale width: 5)

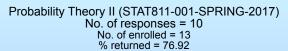
OVERALL COURSE EVALUATION (PART IV) (Scale width: 5)

COURSE EVALUATION (PART V) (Scale width: 5) COMMUNICATION AND RESOURCES (Scale width: 5)

MISCELLANEOUS INSTRUCTOR QUESTIONS (Scale width: 5)

In the second part of the analysis the average values of all individual questions are listed.

# **Edsel Pena**





# Overall indicators Global Index

INSTRUCTOR EVALUATION (Part I) (Scale width: 5)

INSTRUCTOR OVERALL (Scale width: 5)

STUDENT OUTCOME (PART II) (Scale width: 5)

OVERALL STUDENT OUTCOME (Scale width: 5)

COURSE EVALUATION (Part III) (Scale width: 5)

OVERALL COURSE EVALUATION (PART IV)

(Scale width: 5)

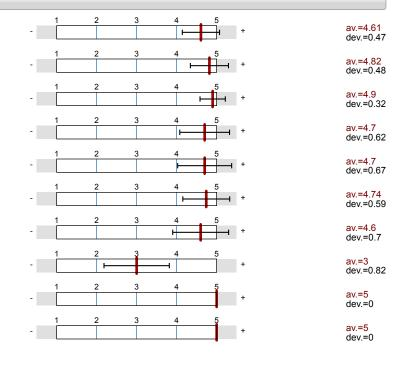
COURSE EVALUATION (PART V) (Scale width: 5)

COMMUNICATION AND RESOURCES (Scale

width: 5)

MISCELLANEOUS INSTRUCTOR QUESTIONS

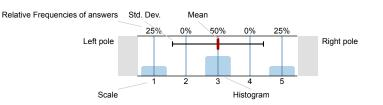
(Scale width: 5)



## Survey Results

# Legend

Question text

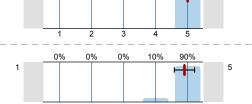


n=No. of responses av.=Mean dev.=Std. Dev. ab.=Abstention

# 1. INSTRUCTOR EVALUATION (Part I)

1.1) The instructor clearly stated the instructional objectives of the course.

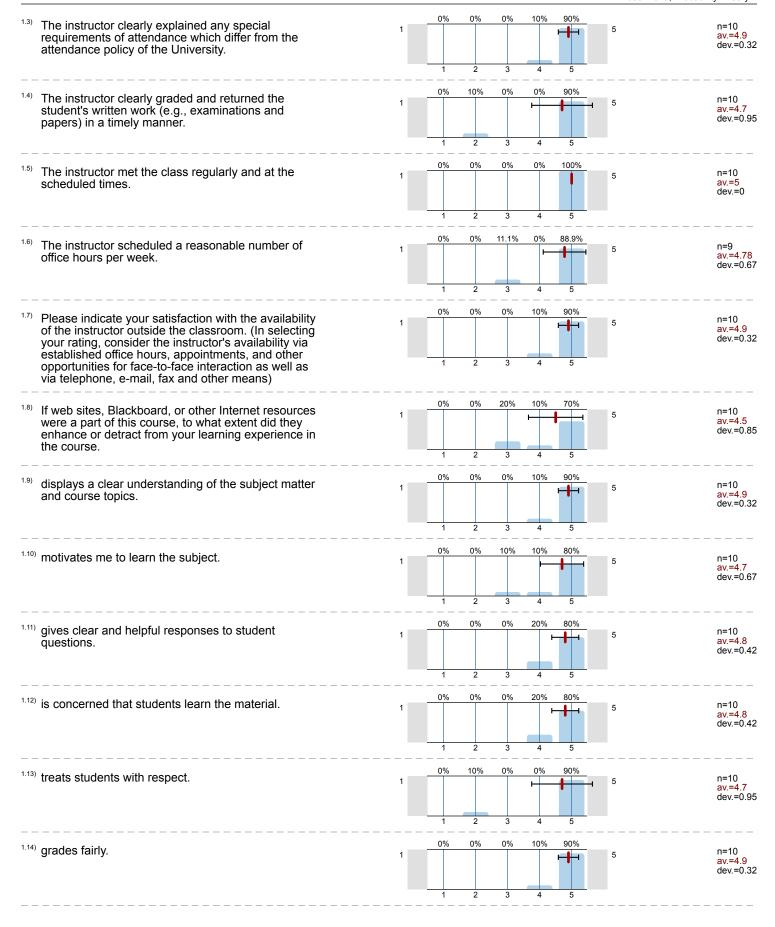
The instructor clearly stated the method by which your final grade would be determined.



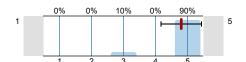
100%

n=10 av.=5 dev.=0

> n=10 av.=4.9 dev.=0.32



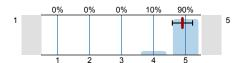
1.15) well-utilized class time, either by lecture, group work, student presentations or other activities.



n=10 av.=4.8 dev.=0.63

#### 2. INSTRUCTOR OVERALL

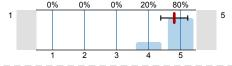
OVERALL, considering all aspects, I rate the overall performance of my instructor as:



n=10 av.=4.9 dev.=0.32

## 3. STUDENT OUTCOME (PART II)

3.1) Gaining factual knowledge of this subject (terminology, methods, skills).



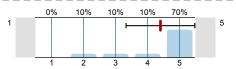
n=10 av.=4.8 dev.=0.42

3.2) Learning fundamental principles, theories or generalizations.



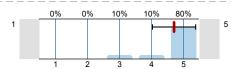
n=10 av.=4.9 dev.=0.32

3.3) Improving my oral and written communication skills.



n=10 av.=4.4 dev.=1.07

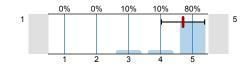
3.4) Learning to apply course materials to improve decision making, rational thinking and problem solving.



n=10 av.=4.7 dev.=0.67

### 4. OVERALL STUDENT OUTCOME

4.1) OVERALL, I rate the progress I have made in this course as compared with others I have taken as:



n=10 av.=4.7 dev.=0.67

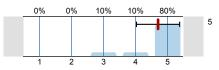
# 5. COURSE EVALUATION (Part III)

Exams assess and reflect course material accurately.



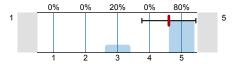
av.=4.8 dev.=0.42

<sup>.2)</sup> Specified objectives for this course were achieved.

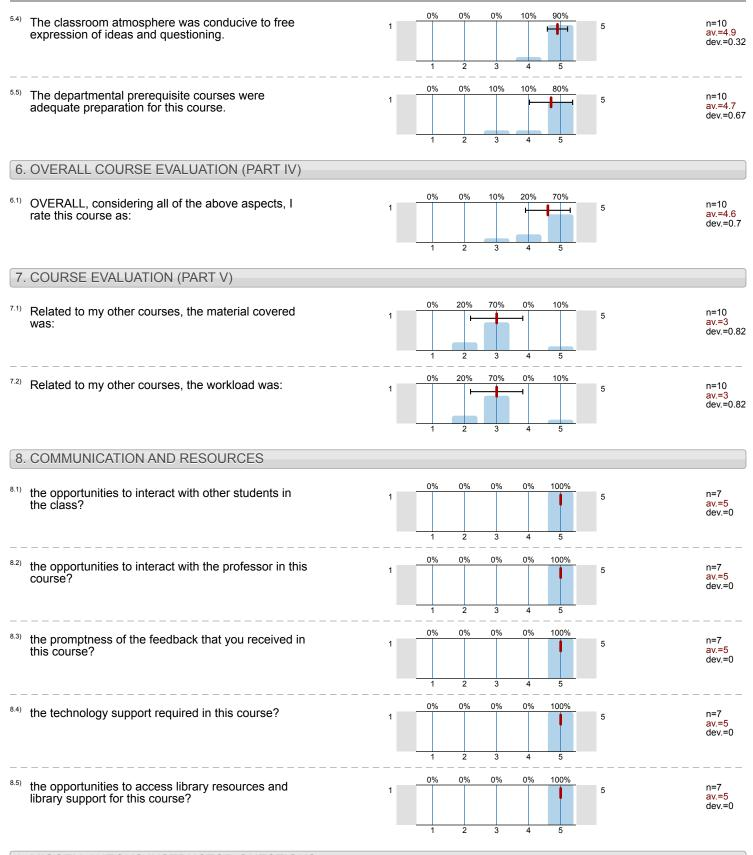


n=10 av.=4.7 dev.=0.67

<sup>5.3)</sup> Text was clear, readable and useful.



n=10 av.=4.6 dev.=0.84



### 9. MISCELLANEOUS INSTRUCTOR QUESTIONS

9.1) Miscellaneous #1	1	0%	0%	3	0%	100%	5	n=1 av.=5 dev.=0
9.2) Miscellaneous #2	1	0%	0%	0%	0%	100%	5	n=1 av.=5 dev.=0
9.3) Miscellaneous #3	1	0%	2 0%	3 0%	4  0% 4	100%	5	n=1 av.=5 dev.=0
9.4) Miscellaneous #4	1	0%	0%	0%	0%	100%	5	n=1 av.=5 dev.=0
9.5) Miscellaneous #5	1	0%	2 0%	3 0%	- 4 - 0% - 4	100%	5	n=1 av.=5 dev.=0

# **Profile**

Subunit: Statistics

Name of the instructor: Edsel Pena

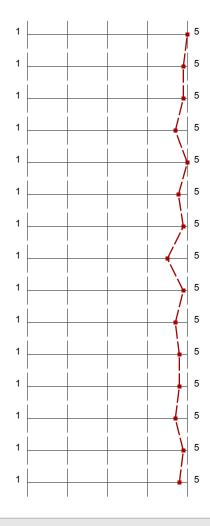
Name of the course: (Name of the survey)

Probability Theory II (STAT811-001-SPRING-2017)

Values used in the profile line: Mean

# 1. INSTRUCTOR EVALUATION (Part I)

- 1.1) The instructor clearly stated the instructional objectives of the course.
- 1.2) The instructor clearly stated the method by which your final grade would be determined.
- 1.3) The instructor clearly explained any special requirements of attendance which differ from the attendance policy of the University.
- 1.4) The instructor clearly graded and returned the student's written work (e.g., examinations and papers) in a timely manner.
- 1.5) The instructor met the class regularly and at the scheduled times.
- 1.6) The instructor scheduled a reasonable number of office hours per week.
- 1.7) Please indicate your satisfaction with the availability of the instructor outside the classroom. (In selecting your rating, consider
- 1.8) If web sites, Blackboard, or other Internet resources were a part of this course, to what extent did they enhance or detract from your
- displays a clear understanding of the subject matter and course topics.
- <sup>1.10)</sup> motivates me to learn the subject.
- 1.11) gives clear and helpful responses to student questions.
- <sup>1.12)</sup> is concerned that students learn the material.
- 1.13) treats students with respect.
- 1.14) grades fairly.
- 1.15) well-utilized class time, either by lecture, group work, student presentations or other activities.



n=10	av.=5.00 md=5.00 dev.=0.00
n=10	av.=4.90 md=5.00 dev.=0.32
n=10	av.=4.90 md=5.00 dev.=0.32
n=10	av.=4.70 md=5.00 dev.=0.95
n=10	av.=5.00 md=5.00 dev.=0.00
n=9	av.=4.78 md=5.00 dev.=0.67
n=10	av.=4.90 md=5.00 dev.=0.32
n=10	av.=4.50 md=5.00 dev.=0.85
n=10	av.=4.90 md=5.00 dev.=0.32
n=10	av.=4.70 md=5.00 dev.=0.67
n=10	av.=4.80 md=5.00 dev.=0.42
n=10	av.=4.80 md=5.00 dev.=0.42
n=10	av.=4.70 md=5.00 dev.=0.95
n=10	av.=4.90 md=5.00 dev.=0.32
n=10	av.=4.80 md=5.00 dev.=0.63

# 2. INSTRUCTOR OVERALL

2.1) OVERALL, considering all aspects, I rate the overall performance of my instructor as:



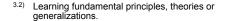
n=10 av.=4.90 md=5.00 dev.=0.32

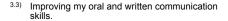
### 3. STUDENT OUTCOME (PART II)

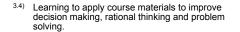
Gaining factual knowledge of this subject (terminology, methods, skills).

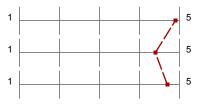


n=10 av.=4.80 md=5.00 dev.=0.42









n=10 av.=4.90 md=5.00 dev.=0.32

n=10 av.=4.40 md=5.00 dev.=1.07

n=10 av.=4.70 md=5.00 dev.=0.67

#### 4. OVERALL STUDENT OUTCOME

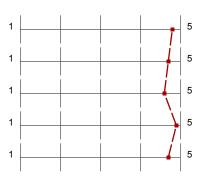
4.1) OVERALL, I rate the progress I have made in this course as compared with others I have



n=10 av.=4.70 md=5.00 dev.=0.67

### 5. COURSE EVALUATION (Part III)

- 5.1) Exams assess and reflect course material accurately.
- 5.2) Specified objectives for this course were achieved.
- 5.3) Text was clear, readable and useful.
- 5.4) The classroom atmosphere was conducive to free expression of ideas and questioning.
- 5.5) The departmental prerequisite courses were adequate preparation for this course.



n=10 av.=4.80 md=5.00 dev.=0.42

n=10 av.=4.70 md=5.00 dev.=0.67

n=10 av.=4.60 md=5.00 dev.=0.84

n=10 av.=4.90 md=5.00 dev.=0.32

n=10 av.=4.70 md=5.00 dev.=0.67

### 6. OVERALL COURSE EVALUATION (PART IV)

6.1) OVERALL, considering all of the above aspects, I rate this course as:



n=10 av.=4.60 md=5.00 dev.=0.70

## 7. COURSE EVALUATION (PART V)

- 7.1) Related to my other courses, the material covered was:
- 7.2) Related to my other courses, the workload was:

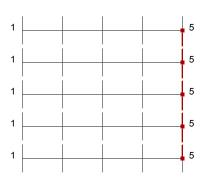


n=10 av.=3.00 md=3.00 dev.=0.82

n=10 av.=3.00 md=3.00 dev.=0.82

#### 8. COMMUNICATION AND RESOURCES

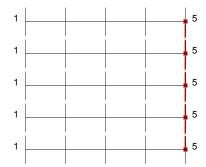
- 8.1) the opportunities to interact with other students in the class?
- 8.2) the opportunities to interact with the professor in this course?
- 8.3) the promptness of the feedback that you received in this course?
- 8.4) the technology support required in this course?
- 8.5) the opportunities to access library resources and library support for this course?



n=7 av.=5.00 md=5.00 dev.=0.00

# 9. MISCELLANEOUS INSTRUCTOR QUESTIONS

- 9.1) Miscellaneous #1
- 9.2) Miscellaneous #2
- 9.3) Miscellaneous #3
- 9.4) Miscellaneous #4
- 9.5) Miscellaneous #5



n=1	av.=5.00 md=5.00 dev.=0.00
n=1	av.=5.00 md=5.00 dev.=0.00
n=1	av.=5.00 md=5.00 dev.=0.00
n=1	av.=5.00 md=5.00 dev.=0.00

av.=5.00 md=5.00 dev.=0.00

# Profile

Subunit: Statistics
Name of the instructor: Edsel Pena

Name of the course: (Name of the survey)

Probability Theory II (STAT811-001-SPRING-2017)

INSTRUCTOR EVALUATION (Part I) (Scale width: 5) av.=4.82 dev.=0.48 INSTRUCTOR OVERALL (Scale width: 5) av.=4.90 dev.=0.32 STUDENT OUTCOME (PART II) (Scale width: 5) av.=4.70 dev.=0.62 OVERALL STUDENT OUTCOME (Scale width: 5) av.=4.70 dev.=0.67 COURSE EVALUATION (Part III) (Scale width: 5) av.=4.74 dev.=0.59 OVERALL COURSE EVALUATION (PART IV) (Scale width: 5) av.=4.60 dev.=0.70 COURSE EVALUATION (PART V) (Scale width: 5) av.=3.00 dev.=0.82 COMMUNICATION AND RESOURCES (Scale width: 5) av.=5.00 dev.=0.00 MISCELLANEOUS INSTRUCTOR QUESTIONS (Scale width: 5) dev.=0.00 av.=5.00

#### Comments Report

## 7. COURSE EVALUATION (PART V)

7.3) Please comment on what you feel are the positive and negative aspects of your instructor and his/her teaching outlook:

it was challegers & hard subject, but it helped are a lot when it comes to obtaining a deeper perspective in mathematical statistics.

often gets sice tracke while teaching, the is a very funny guy whose jows make the often interest more bearable.

Thank You!

Excellent Lectures

Perfect ,

<sup>7.4)</sup> Comment on what you feel are the positive and negative aspects of this course:

Edsel F	Pena Pr	obability <sup>*</sup>	Theory I	١

this course extended the ideas of last servester in a way that was easy to follow. As a math person, I was familian with many of the concepts; the different potation was the biggest backer to my understanding. That being said, the applications were intenting; I will see were more!

Wonderful class